The Cap & Invest Experience

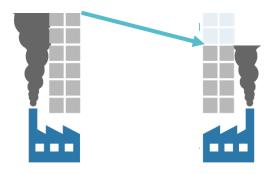
Kevin Tempest, R&D Scientist



Future of Carbon Policy December 12, 2019

Cap & Invest basics

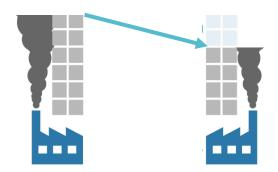
Declining cap Sale of permits



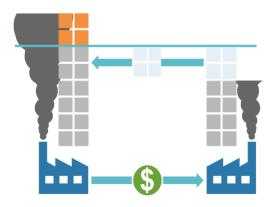


Cap & Invest basics

Declining cap Sale of permits



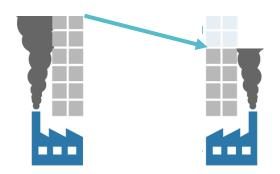
Compliance flexibility Managed market



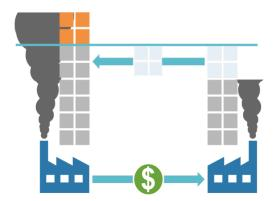


Cap & Invest basics

Declining cap Sale of permits



Compliance flexibility Managed market



Auction revenue funds investments







~400k projects implemented

61% benefitting priority populations ~100 million tonnes avoided







~400k projects implemented

61% benefitting priority populations ~100 million tonnes avoided

Overall Trends in CA since 2012

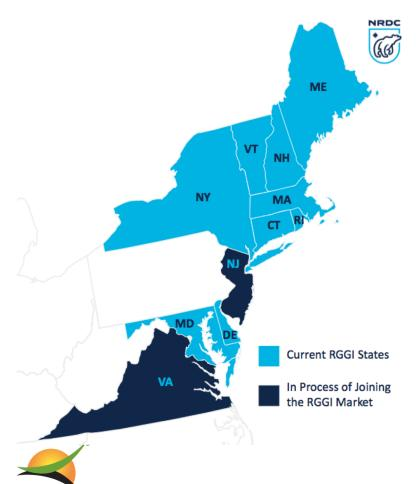
2020 emissions target met in 2016

2.6X faster emissions reduction rate



2X economic growth vs USA



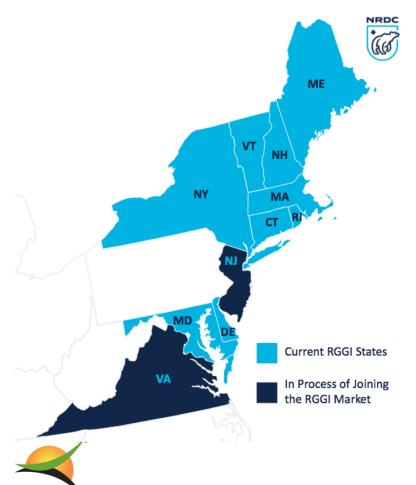


\$2.5B invested, focus on energy efficiency

\$9.3B energy bill savings

30 million tonnes avoided

Data sources: RGGI: The Investment of RGGI Proceeds in 2017, Acadia Center Outpacing the Nation



\$2.5B invested, focus on energy efficiency

\$9.3B energy bill savings

30 million tonnes avoided

Power Sector Emissions

GDP Growth

15% +4.3%

Relative to Other US States, 2008-2016

Data sources: RGGI (Oct 2019): The Investment of RGGI Proceeds in 2017, Acadia Center Outpacing the Nation



Of USA GDP





1 Of USA GDP

400 Emissions from transport





Cap & Invest

Of USA GDP

Emissions from transport

2022 Starting Date



Part of a balanced, full-system strategy



Part of a balanced, full-system strategy

Investments delivering tangible & popular benefits with equity nexus



Part of a balanced, full-system strategy

Investments delivering tangible & popular benefits with equity nexus

Periodic review to evaluate competing priorities and tradeoffs



Part of a balanced, full-system strategy

Investments delivering tangible & popular benefits with equity nexus

Periodic review to evaluate competing priorities and tradeoffs

Programs are being extended, expanded and replicated → 40% of US GDP



Part of a balanced, full-system strategy

Investments delivering tangible & popular benefits with equity nexus

Periodic review to evaluate competing priorities and tradeoffs

Programs are being extended, expanded and replicated → 40% of US GDP

Economic growth and emissions declines outpacing other states

